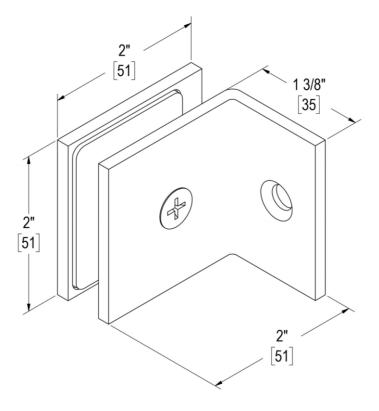
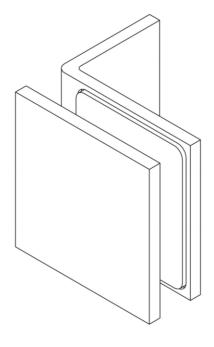
# **TAIGA**

# 90° WALL-GLASS CLAMP WITH SHORT LEG

Product Code: 00303







#### **MATERIALS**

Solid brass body, stainless steel fasteners, and clear polyurethane gaskets

## **FUNCTION DETAILS**

- Used for mounting fixed glass panels directly to walls, floors, or ceilings.
- Leg provides greater stability than standard U-clamp and mounting screw remains accessible while clamp is attached to glass.
- •Integrated gaskets are adhered to clamps, fully isolating glass from metal and simplifying installation.

### PRODUCT NOTES

- Item requires glass fabrication and should only be used with tempered safety glass.
- Compatible with many notch and hole cutouts.
- Stationary glass panels must be supported and attached along at least two sides, but the number of clamps needed to secure a panel depends on its size and weight. Type, number, and placement of clamps should be determined by a qualified installer.

#### **CARE & MAINTENANCE**

Portals products should be cleaned with water and dried with a soft cloth. Use of harsh or abrasive chemicals may harm finish and will void the warranty.

## **WARRANTY**

Lifetime warranty for residential use covers defects in material and workmanship of this product.

**Glass Thickness** 

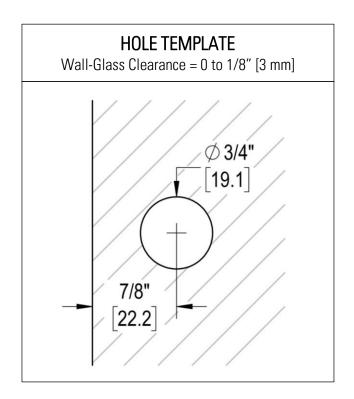
3/8" [10 mm] to 1/2" [12 mm]

# **TAIGA**

# 90° WALL-GLASS CLAMP WITH SHORT LEG

Product Code: 00303





# **TEMPLATES & CLEARANCES**

- Item requires glass fabrication according to the template(s) provided.
- Hole cutouts greatly reduce potential for glass slipping.
- •Clearance values must be taken into account when sizing doors and panels.

## **INSTALLATION NOTES**

- Prior to installation, use alcohol pads to thoroughly clean areas of glass that will come in contact with gaskets. These areas should also be free of any protective coatings applied to the glass.
- Machine screws in clamping leafs should only be hand-tightened to 3 ft/lbs.
- Stationary glass panels must be supported and attached along at least two sides, but the number of clamps needed to secure a panel depends on its size and weight. Type, number, and placement of clamps should be determined by a qualified installer.

Glass Thickness

3/8" [10 mm] to 1/2" [12 mm]